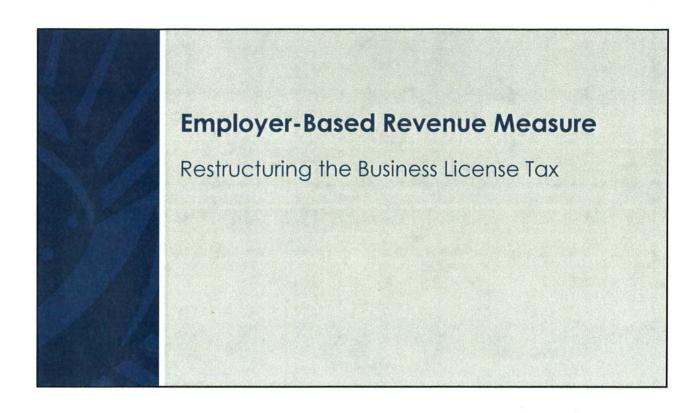
Potential Revenue Measures Business License Tax and Storm Drain Fee CUPERTINO

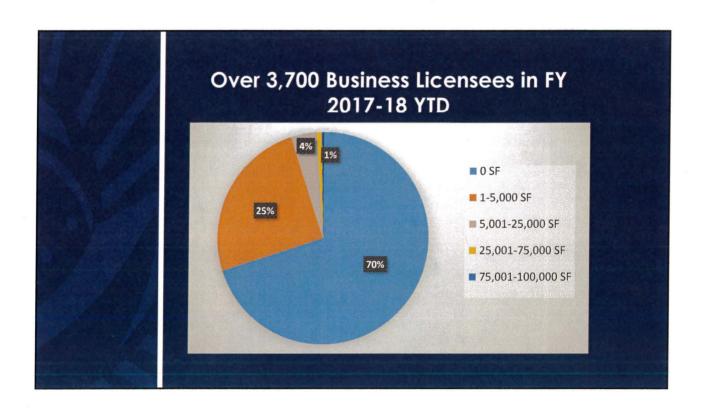
2018-19 Work Program

- Employer-based revenue measure to address traffic congestion
- Increase in storm drain fee for costrecovery



Current Business Tax Structure Square Footage Range Rate Tax Range Home Occupations - 0 0 \$144 \$144-\$334 1-5,000 0.0380 \$334-\$996 5,001-25,000 0.0331 25,001-75,000 0.0287 \$996-\$2,431 75,001-100,000 \$2431-\$3,024 0.0237 100,001-150,000 \$3,024-\$3,969 0.0189 150,001+ \$3,969+ 0.0048

Examples								
Example	Square	Base	SF Rate	Tax				
Sole Proprietor		\$144	0.0380	\$159				
SM Restaurant	2,000	\$144	0.0380	\$220				
LG Restaurant	5,000	\$334	0.0331	\$334				
LG Grocer	50,000	\$996	0.0287	\$1,714				
LG Retail	135,000	\$3,024	0.0189	\$3,685				
LG Office	1,000,000	\$3,969	0.0048	\$8,049				
Apple Park	2,800,000	\$3,969	0.0048	\$16,68				



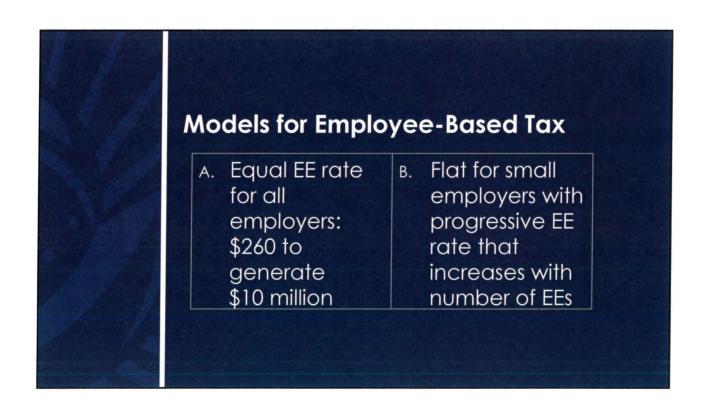
Employee-Based Business Tax

- Employers pay a per employee (EE) amount
 - Flat rates for small businesses
 - Progressive per-EE rate increases as EE count increases

Current Employee-Based Taxes

- Sunnyvale
- · San Jose
- Redwood City
- Proposed for Mountain View (November 2018)





Progressive Model (like MAV)								
Progressive Model (like MV)								
Range	Estimated Businesses	%	Estimated Employees	Employee Rate	Base Rate	Total BL Tax		
1-10	3,000	90.77%	THE RESERVE THE PERSON NAMED IN COLUMN TWO IS NOT THE OWNER.		0	\$450,0		
11-50	250	7.56%	4,000	300	0	75,0		
51-100	35	1.06%	2,000	425	0	14,8		
101-250	15	0.45%	2,000	450	50	31,75		
251-500	3	0.09%	950	450	50	33,85		
501-1000	1	0.03%	550	450	200	30,45		
1001-5000	0	0.00%		450	250			
5,001+	1	0.03%	26,000	450	300	7,420,45		
Total	3,305	100.00%	38,500			\$8,056,37		

Timeline and Process November 2018 Modeling on June 19th based on Council direction Council vote to place measure on the ballot on July 3rd November 2020 Community dialogue on funding priorities Additional surveying Modeling Expenditure Plan Council approval in August 2020

Storm Drain Fee Increase Getting to cost recovery

Storm Drain Fee

- Covers construction & maintenance of storm drain facilities
- Currently \$12 per residential dwelling
- Cost recovery is about 56%

Full Cost Recovery

- Doubling Storm Drain Fee:
 - \$12 to \$24 per residential dwelling

Process

- Written Notice
- Public hearing 45 days after written notice to consider protests
- Council approval of mail ballot
- All-mail ballot with majority approval

Polling • Polling shows likely November voters support revenue measures

Next Steps

- Council direction on moving forward or not
- Timeline

November 2018 Election

- Direction on preferred models
- Target revenue amount
- General vs. specific tax